Articulated Boom Lifts ANSI A92.20, CSA B354.6

Genie® Z®-45/25J DC

Specifications

Models	Z-45/25J DC	
Measurements	US	Metric
Working height max. ⁽¹⁾	51 ft 9 in	15.94 m
Platform height max.	45 ft 9 in	13.94 m
Horizontal reach max.	25 ft 1 in	7.65 m
Up and over clearance max.	23 ft 9 in	7.24 m
Platform length	2ft 6in	0.76 m
B Platform width	6ft	1.83 m
• Height - stowed (tires)	6 ft 7 in	2.00 m
D Length - stowed (tires)	22 ft 5 in	6.83 m
(3) Width	5 ft 10.25 in	1.79 m
€ Wheelbase	6 ft 8 in	2.03 m
G Ground clearance - center	9.5 in	0.24 m

Productivity		
Lift capacity max unrestricted	500 lb	227 kg
Platform rotation	160°	160°
Jib length	5 ft	1.52 m
Vertical jib rotation	135°	135°
Turntable rotation	355°	355°
Turntable tailswing	0 in	0 cm
Drive speed - stowed ⁽²⁾	3.0 mph	4.8 km/h
Drive speed - raised	0.61 mph	1.0 km/h
Gradeability - stowed ⁽²⁾	30 %	30 %
Tilt sensor activation (front to back/side to side)	2.5°- 4.5°/4.5°	2.5°- 4.5°/4.5°
Turning radius - inside/outside	6 ft/14 ft	1.8 m/4.27 m
Tires (solid, non-marking)	9×14.5 in	0.23×0.37 m

Power

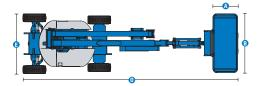
Power	48V DC (8×6V 350Ah)	48V DC (8×6V 350 Ah)
Auxiliary power unit	24V DC	24V DC
Hydraulic tank capacity	8 gal	30.3 L

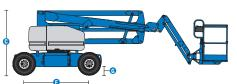
Weight(3) and Floor Loading(4)

Weight (tires)	16,315 lb	7,400 kg
Tire contact pressure	100 psi	689 kPa
Occupied floor pressure (tires)	315 psf	15.08 kPa

Sound and Vibration Levels

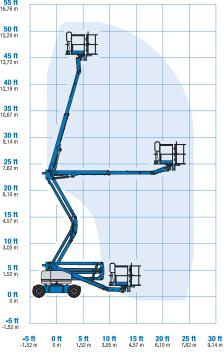
Sound Pressure level (ground workstation)	< 70 dBA	< 70 dBA
Sound Pressure level (platform workstation)	< 70 dBA	< 70 dBA
Vibrations	8ft 2in/s²	2.5 m/s ²





- (1) The metric equivalent of working height adds 2 m to platform height. The imperial equivalent adds 6ft to platform height.
- (2) Gradeability applies to driving on slopes and may vary depending on options and machine configurations. See operator's manual for details regarding slope ratings.(3) Weight refers to standard configuration and may vary depending on options and/or country standards.
- (4) Floor loading information is approximate and may vary depending on options and machine configurations. It should be used only with adequate safety factors.







Articulated Boom Lifts ANSI A92.20, CSA B354.6

Genie® Z®-45/25J DC

SKU: Standard Model

• **Z45JDC01AE0005:** Z-45/25J DC, DC Power, 2WD

* Build to Order

Ор	tion availability S	S+	Bt0
	Standard FLA flooded lead acid battery	V	
_			
Power	Battery charge indicator (BCI)	V	V
Ъ	Low voltage interrupt (LVI) with battery charge indicator (BCI)	V	-V
	Power Inverter, 800W, 120V AC, 60Hz	0	0
一	3ft 10in/1.17m steel platform		0
	6ft/1.83m dual-entry platform with side swing gate	V	~
	Air line to platform		
	Aircraft protection kit		0
	Control box covers	0	0
	Lift Guard Half Mesh panels		0
	Light Package: drive and work lights	0	0
E	Platform auxiliary top rail		
Platform	AC Power cord to platform	V	V
att	Drive enable system	V	V
귭	Horn	V	V
	LCD display	V	V
	Lift Guard Contact Alarm	V	V
	Lift Tools Work Tray	V	V
	Platform load sense system	V	V
	Proportional controls	V	V
	Self-leveling platform	V	V
	Travel alarm package: flashing beacons, descent, travel and tilt alarms	V	_ V
	Lift Connect Telematics	V	V
	Lift Connect with Access Manager upgrade	0	0
	Biodegradable hydraulic oil		
	Biodegradable hydraulic oil		
	Cold weather hydraulic oil		
S	Fire resistant hydraulic oil (45/25J DC)		
Chassis	Industrial, foam-filled non-marking tires	0	0
ha	Industrial, foam-filled tires	V	
Hostile environment kit			
	Tow package		
	Chassis tilt drive function cut-out	V	~
	Dual parallelogram lift linkage	V	V
	Hour meter v	V	V
	Zero tail swing	V	V

S Standard
S+ Standard +
■Bt0 Build to Order
✓ Standard Features
O Options







Quiet Operation

Zero Tailswing

Dual Parallel Linkage



Genie Genuine Accessories(1)

- Lift Tools Productivity Tools
- Lift Connect Telematics
- Tech Pro Link Handheld Device
- (1) More accessories available from Genie Genuine Parts.

Product specifications are subject to change without notice or obligation. Photographs and/or drawings herein are for illustrative purposes only. Refer to the appropriate Operator's Manual for instructions on proper equipment use. Failure to foliow instructions in the Operator's Manual may result in serious injury or death. The only warranty applicable to our equipment is the standard written warranty applicable to the particular product and sale and we make no other warranty, express or implied. Products and services listed may be trademarks, service marks or trade names of Terex Corporation and/or their subsidiaries in the USA and many other countries. Terex, Genie, Quality By Design, Xtra Capacity, Lift Power, Lift Guard, Lift Tools, Lift Connect and Tech Pro Link are registered trademarks of Terex Corporation or its subsidiaries.

03/2

