

# Model TOUCAN 12E PLUS MAST BOOM LIFTS



#### MORE ECONOMIC

• Electric power for zero emissions and near-silent running indoors.

### MORE PRODUCTIVE

 No waiting with immediate-response AC drive motors for greater torque and efficiency.

### **MORE ACCESS**

 Get into more places with compact dimensions and precise control system.

#### **SMART DESIGN**

• Extended reach and up-and-over height with heavy duty forklift-style mast and versatile articulating jib.

# **Standard Features**

- 0.70 m x 1.05 m (L x W) steel platform
- Slide bar rear entry
- Full proportional drive and slew joystick control with integral thumb steer switch
- Mini joysticks provide proportional mast, telescope and jib lift/lower functions
- 4.14 m articulating jib
- Function enable with enlarged LCD function status display
- Load sensing system
- AC power cable to platform
- Large tool tray
- Two wheel direct electric drive
- Brushless AC drive motors
- · Powered battery fill
- Auto power save when idle
- Low charge function cut-out
- On-board diagnostics with integral display

- · Automatic rear wheel brakes
- Sculptured polyester hoods
- Powered platform rotation
- Heavy duty steel roller mast with 345° rotation
- Chain slack detection system
- 3 degree tilt alarm and indicator light
- 1.20 m wide frame
- Lifting /tie down rings
- Ground control selector switch with key lock
- · Battery discharge indicator
- Hour meter
- Horn
- Drive orientation system
- Lanyard anchor points
- · Zenon strobe light
- · Manual descent system
- Passive pothole protection system

# **Standard Specifications**

- Tyres (non-marking solid)
- · Electrical system
- Batteries (deep cycle)
- Charger
- Drive motors
- · Electrical (pump) motor
- · Hydraulic system
- 457mm x 178mm 48V DC 48V - 260 A/hr On-board 110V/230V HF Dual AC motors 3.5kw - 48V DC

# **Accessories & Options**

- 8 mm air line to platform
- 255A/hr AGM Battery & on board HF charger
- LED Platform worklight
- Food Compatible Hydraulic Oil
- Platform Power Plug & Socket <sup>1</sup>
- Soft Touch 0.70 m x 1.05 m Platform Proximity System
- Synthetic Biodegradable Hydraulic Oil
- · Obstacle detection frame
- · Special paint colour
- · Fixed (non-rotating) platform
- Platform work lights 70W

# Model TOUCAN 12E PLUS MAST BOOM LIFTS

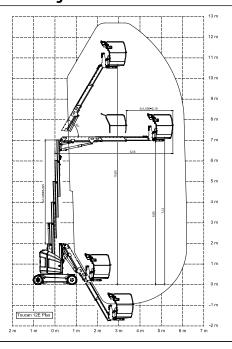
# **Performance**


Working height	12.65m
<ul> <li>Working outreach (standard platform)</li> </ul>	6.05m
Up and over height	7.12m
Swing (not continuous)	345°
<ul> <li>Platform capacity <sup>1</sup></li> </ul>	200 kg
Jib - overall length	4.14m
Jib - range of articulation	120° (+6

Jib - range of articulation
 A. Platform size standard platform (L x W)
 B. Overall width
 C. Tailswing
 D. Graved bright

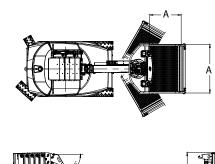
D. Stowed height 1.99m E. Overall length (standard platform) 3.65m F. Wheelbase 1.60m G. Ground clearance 10cm • Machine weight – standard platform <sup>2</sup> 4,900 kg • Maximum ground bearing pressure 14,0 kg/cm<sup>2</sup> • Drive speed - lowered 6.0 km/h • Turning radius (outside) 2.60m • Turning radius (inside) 0.75m Gradeability 30%

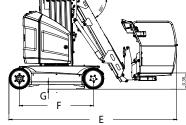
# **Reach Diagram**






## **Dimensions**







### **IMPORTANT**

JLG is continually researching and developing products and reserves the right to make modifications without prior notice. All data in this document is indicative. Certain options or country standards will increase weight. Specifications may change to meet country standards or with the addition of optional equipment.



### **JLG EMEA BV**

Polaris Avenue 63 2132 JH Hoofddorp The Netherlands Tel: +31 (0)23 565 5665 Fax: +31 (0)23 557 3750

www.jlg.com

<sup>1</sup> Capacity shown is maximum two persons indoor and outdoor (12.5 m/s wind speed)

<sup>&</sup>lt;sup>2</sup> Certain options or country standards may increase weight and/or dimensions.