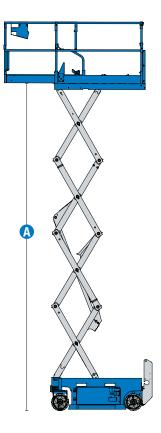
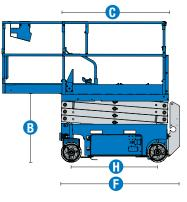
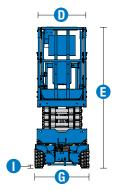
Genie® GS™-1930 & GS-1932

Specifications

Models	GS-1930		GS-1932	
Measurements	US	Metric	US	Metric
Working height max indoor ⁽¹⁾	25 ft 3 in	7.85 m	25 ft 3 in	7.85 m
Working height max outdoor ⁽¹⁾	20 ft 8 in	6.47 m	20ft 8in	6.47 m
A Platform height max indoor	19ft 3in	5.85 m	19ft 3in	5.85 m
Platform height max outdoor	14ft 8 in	4.47 m	14ft 8in	4.47 m
3 Platform height - stowed	3ft 5in	1.04 m	3 ft 5 in	1.04 m
Platform length - outside	5ft 5in	1.66 m	5ft 5in	1.66 m
Platform length - outside, extended	8 ft 5 in	2.55 m	8 ft 5 in	2.55 m
Slide-out platform extension deck - length	3 ft	0.91 m	3ft	0.91 m
D Platform width - outside	29.9 in	0.76 m	29.9 in	0.76 m
Guardrail height	3 ft 7 in	1.10 m	3 ft 7 in	1.10 m
Toeboard height	6 in	15 cm	6 in	15 cm
Height - stowed (folding rails)	7ft 1 in	2.16 m	7 ft 1 in	2.16 m
Height - stowed (rails lowered)	5 ft 11 in	1.80 m	5 ft 11 in	1.80 m
D Length machine - stowed	6ft	1.83 m	6ft	1.83 m
- 0	8 ft 11 in	2.72 m	8 ft 11 in	2.72 m
Length machine - stowed, extended	2ft 6in	0.76 m	2ft 8in	
(9 Width				0.81 m
• Wheelbase	4ft 4in	1.32 m	4ft 4in	1.32 m
• Ground clearance (center) - pothole guards retracted	3.2 in	8 cm	3.2 in	8 cm
O Ground clearance - pothole guards deployed	0.9 in	2.30 cm	0.9 in	2.30 cm
Productivity				
Max. platform occupancy (in/out)	2/1	2/1	2/1	2/1
Lift capacity	500 lb	227 kg	500 lb	227 kg
Lift capacity - extension deck extended	250 lb	113 kg	250 lb	113 kg
Max. platform drive height	19ft 3in	5.85 m	19ft 3in	5.85 m
Drive speed - stowed	2.5 mph	4.0 km/h	2.5 mph	4.0 km/h
Drive speed - raised	0.5 mph	0.8 km/h	0.5 mph	0.8 km/h
Gradeability - stowed ⁽²⁾	25 %	25%	25 %	25 %
Turning radius - inside/outside	0/5 ft 1 in	0/1.55 m	0/5ft 1 in	0/1.55 m
Lifting speed - raise/lower	26/22 sec	26/22 sec	26/22 sec	26/22 sec
Tilt sensor activation (front to back/side to side)	3°/1.5°	3°/1.5°	3°/1.5°	3°/1.5°
Tires - solid non-marking	12×4.5 in	30.5×11.5 cm	12×4.5 in	30.5×11.5 cm
Power				
Power - FLA	24V DC	24V DC	24V DC	24V DC
	(4×6V 225Ah)	(4×6V 225 Ah)	(4×6V 225Ah)	(4×6V 225Ah)
Power - Lithium-Ion	24V DC	24V DC	24V DC	24V DC
	(1×24V 90 Ah)	(1×24V 90 Ah)	(1×24V 90 Ah)	(1×24V 90Ah)
Hydraulic tank capacity (E-Drive)	1 gal	3.8L	1 gal	3.8 L
Hydraulic tank capacity (hydraulic drive)	3.8 gal	14.2L	3.8 gal	14.2L
Weight ⁽³⁾ and Floor Loading ⁽⁴⁾				
Weight	3,209 lb	1,456 kg	2,929 lb	1,329 kg
Tire load max.	1,460 lb	662 kg	1,435 lb	651 kg
Tire contact pressure	162 psi	1,118 kPa	159 psi	1,099 kPa
Occupied floor pressure	284 psf	13.6 kPa	244 psf	11.69 kPa
Sound and Vibration Levels				
Sound Pressure level (ground workstation)	< 70 dBA	< 70 dBA	< 70 dBA	< 70 dBA
Sound Pressure level (platform workstation)	< 70 dBA	< 70 dBA	< 70 dBA	< 70 dBA
Vibrations	<8ft 2in/s²	< 2.5 m/s ²	< 8 ft 2 in/s ²	< 2.5 m/s ²
งเมเฉแบแจ	< 0 IL Z III/5"	< 2.J III/5	< 0 IL Z III/5"	< 2.0 III/5







⁽⁴⁾ Floor loading information is approximate and may vary depending on options and machine configurations. It should be used only with adequate safety factors.



⁽¹⁾ The metric equivalent of working height adds 2 m to platform height. US adds 6 ft to platform height.

⁽²⁾ Gradeability applies to driving on slopes and may vary depending on options and machine configurations. See operator's manual for details regarding slope ratings.(3) Weight refers to standard configuration and may vary depending on options and/or country standards.

Electric Slab Scissor Lifts ANSI A92.20, CSA B354.6

Genie® GS™-1930 & GS-1932

SKU: Standard Model

- GS-1930, E-Drive*
- GS-1930, Hydraulic drive*
 - * Build to Order

SKU: Standard Model

- GS1932E1AE0002: GS-1932, E-Drive
- GS193201AE0007: GS-1932, Hydraulic drive

Opi	tion availability	S+	Bt0
	Standard FLA flooded lead acid batteries	V	_
	AGM Maintenance-free batteries	0	
Power	Lithium-Ion battery		0
ŏ	Drive cut-out while charging	0	0
۵	Power Inverter	0	0
	Rear recessed charger receptacle	V	V
	Xtra Height (XH) Full Height Outdoor (GS-1932)		0
	Folding rails, Half-height swing gate	V	V
	Slide out extension deck	V	V
	Air line to platform		0
	Automotive-style horn	0	0
_	AC power to platform	V	V
L L	Descent, tilt and motion alarm	V	V
Platform	Diamond plate platform deck	V	V
<u>a</u>	Dual LED flashing beacons	V	V
_	Electric horn	V	V
	Lanyard attachment points	V	V
	Platform control guard (PCON)	V	V
	Platform load sense system	V	V
	Proportional drive and lift	V	V
	SmartLink dual zone control system	V	V_
	Lift Connect Telematics	0	0
	Lift Connect with Access Manager upgrade	0	0
	Biodegradable hydraulic oil		0
	EE Certification (Hydraulic drive)		0
	Lift Guard White Noise Alarm	0	0
	Lift Tools Spill Guard (E-Drive)		0
	Auxiliary platform lowering	V	V
2	Driveable at full height	V	V
Chassis	Dual front wheel sealed AC electric drive motors (E-Drive)	V	V
ha	Dual wheel multi-disc brakes	V	V
O	Electric brake release (E-Drive)	V	
	Manual brake release (Hydraulic Drive)	V	V
	On board diagnostic system with battery charge indicator	V	V_
	Pothole protection	V	V_
	Side and rear fork pockets	V	V
	Solid non-marking tires	V	V_
	Tech Pro Link connector	V	V_
	Tie-down and lifting points	V	V

S Standard S+ Standard + Bt0 Build to Order Standard Features **Options**








Indoor & Outdoor Use Side Forklift Pockets

Optional E-Drive



Genie Genuine Accessories(1)

- Lift Tools Productivity Tools
- Lift Connect Telematics
- Tech Pro Link Handheld Device
- (1) More accessories available from Genie Genuine Parts.

Product specifications are subject to change without notice or obligation. Photographs and/or drawings herein are for illustrative purposes only. Refer to the appropriate Operator's Manual for instructions on proper equipment use. Failure to follow instructions in the Operator's Manual may result in serious injury or death. The only warranty applicable to our equipment is the standard written warranty applicable to the particular product and sale and we make no other warranty, express or implied. Products and services listed may be trademarks, service marks or trade names of Terex Corporation and/or their subsidiaries in the USA and many other countries. Terex, Genie, Quality By Design, Xtra Capacity, Lift Power, Lift Guard, Lift Tools, Lift Connect and Tech Pro Link are registered trademarks of Terex Corporation or its subsidiaries

